

AKSHARA VAAGDEVI

R.G.R Siddhanthi Education Society | Affiliated to CBSE (Regd. 130323)



IN COLLABORATION WITH PALLAVI MODEL SCHOOL

GRADE 1 - HOLIDAY HOMEWORK



English

Holiday Homework



Grade 1 HOLIDAY HOMEWORK

Organize yourself: Make a video of how you can organize your room and wardrobe with the help of your family. Also give hacks for easy and quick organizing for better time management.



Take photos of things required for packing your bag for a picnic with your family



Watch the movie - "The Super Mario Bros". Dress-up and enact like any of your favourite characters from the movie.



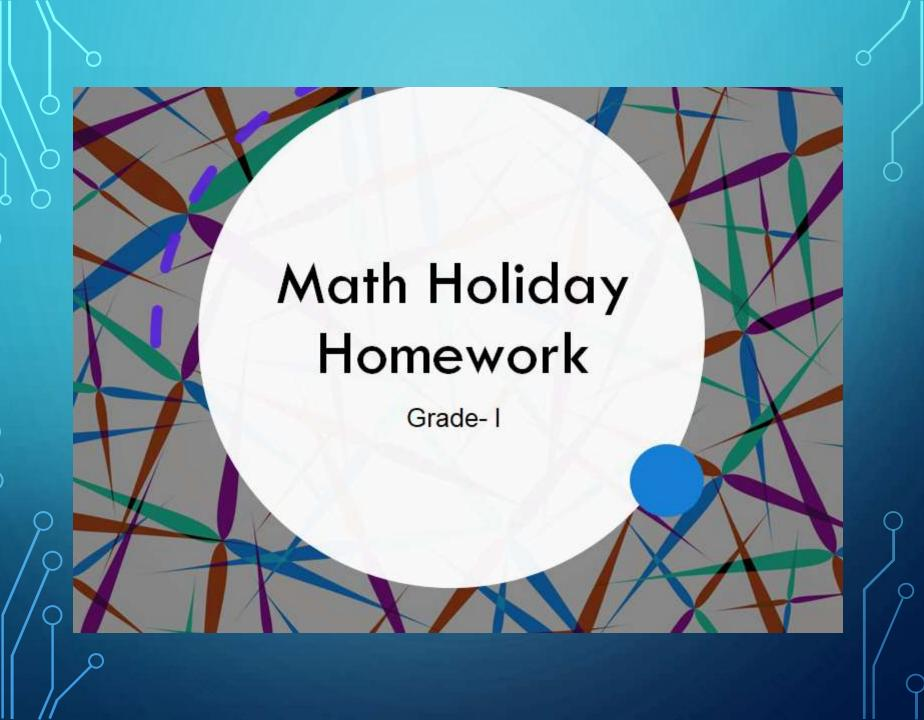
Upload the videos in the Padlet link given below https://padlet.com/nivedita_paul/alvqi75yvv dyrgs6





Learn the spell bee words given in the box.

1. mother	2. father	3. teacher	4. doctor	5. family
6. friend	7. school	8. hospital	9. garden	10. park
11. black	12. white	13. bicycle	14. table	15. special



Everyday Literacy & Numeracy Measurment

Measure your bedroom with your feet



Throw a ball from a line. Measure how many steps you have taken to reach the ball



Use small objects to measure the length or height of your toys.



Tell the rules of measurement.



What can you use to measure?



Choose 3 objects. Compare their height. Compare their length.



Get 3 fruits or vegetables. Put them in order by length. Explain.



Choose something to measure. Measure the length with different objects.

21-25-20-21	-		
1.	1246 1246	hip only or is to universit bits.	Ayonemis _olpsians
9,	My hashid sales beg	Ny haakid southers bug.	Armet it options

Put 3 objects in order by height and length. Explain the order how you placed the objects.



Geometry

Look around your house and identify plane Shapes



Explain the attributes of plane shapes. Sort into attribute groups.

Bectongle	12-	To the second
Trougle	E	
Circle	mand Treat	I


Use paper shapes to create a picture (composite shapes)



Go on a walk and identify 3D Shapes.




Explain the attributes of plane shapes. Sort into attribute groups.



use toothpicks and marshmallows to make 3D shapes and name them.



Make a plane shape with other plane shapes. Explain.



Find 3D shapes around the house and the yard. Experiment with how they move.



Make up a song about Shapes and their attributes.



Global perspective holiday homework Theme: Well-being and happiness

Global perspective holiday homework Theme: Well-being and happiness

- Summative Assessment details: April 17th to 23: Students need to maintain Health Journal (diet, exercise, rest, water) to be monitored.
- Every Sunday for 1 hour no device day for parents.
- April 24th to 30th: The student will interview parents at night about their day (food, exercise, activity, water intake etc.)
- May: Students will go outside and create awareness
 regarding healthy lifestyle and happiness.

d																														
	TYPES	MO	NDA	Υ			T	UESD	WEDNESDAY TI						TH	THURSDAY							FRIDAY							
		G V N J V					\neg	G N N 1					G	١	N	J	1	þ	d	\	N	J	٧	D	G	٧	N	J	W	D
N	OF	r	e	О	u	а	-	r e	o	u	a	а	r	e	О	u	a	a	r	€	О	u	а	а	r	е	О	u	а	ai
		а	g	n	n	s	1	a g	n	n	9	i	а	g	n	n	9	i	а	g	n	n	s	i	а	g	n	n	s	r
	MEAL	i	e	ν	k	t		i e		k	t	r	i	€	v	k	t	r	i	€	ν	k	t	r	i	e	ν	k	t	У
V	WILAL	n	t	e	f	а	1	n t	e	f	a	У	n	t	e	f	a	V	n	t	e	f	а	у	n	t	e	f	а	
		s	а	g	О	g		s a	g	a	8		5	a	g	О	8		s	a	g	О	g		s	а	g	0	g	
			b		О	е		b		q	€			Ł		О	e			Ł		o	е			b		0	e	
			- 1		d	þ		1		d	þ			- 1		d	þ			- 1		d	þ			- 1		d	0	
			e			f		e			f			e			f			€			f			е			f	
			а			f		a			f			þ			f			a			f			а			f	
			n			þ		n	1 1		þ			r			þ			r			þ			n			0	
			d			þ		d			þ			þ			4			þ			þ			d			0	
			f			d		f			þ			f			þ			f			d			f			d	
			r					r						r						r						r				
			u					l u						4						4						u				
			i					l i												.!						i				
			t					t						9						9						t				
	BREAK		S			\dashv	-	5	\vdash	\dashv	+	\dashv	\dashv	4	\dashv	\dashv	+	+	+	+	\dashv	\dashv	\dashv		\vdash	5		-+	-	
	- 1																													
	FAST		-			\dashv	-		\vdash	\dashv	+	\dashv	\dashv	\dashv	\dashv	\dashv	+	+	\dashv	+	\dashv	\dashv	\dashv		\vdash			-	-	
	LUNC																													
	Н						_			\dashv	+	\dashv	\dashv	\dashv	\dashv	\dashv	+	+	\dashv	+	_	\dashv	_							
	SNACK																													
	DINNE					\neg			Ш	\neg	\top	\neg	\dashv	\dashv		\neg	\top	\top		\top										
	R																													
	WAKE						\top					\dashv						\top												
	UP																													
	TIME																													
	SLEEP				+	1				\dashv						+														
	TIME							I																						
	IIIVIL																													

O

Class:1 Telugu (II Language) Holiday homework .1. ప్రతి రోజు ఒకస్పారి వర్ణమాల ఒక నోటు పుస్తకంలో వ్రాయుము. గమనిక: ప్రతి రోజు తల్లిదండులు నోటు పుస్తకంలో సంతకం చేయాలి. 2.వర్ణమాలలోని అక్షరముతో వచ్చే బొమ్మలను చార్ట్పెపర్లులో అతికించుట

Grade 1 holiday homework (II Language —Hindi)

Prepare a colourful Booklet with A4 size colour paper and write varnmala and paste the related pictures accordingly

* रंगीन कागजों का प्रयोग करते हुए वर्णमाला की चित्र सहित किताब (scrab book) बनाइए।

